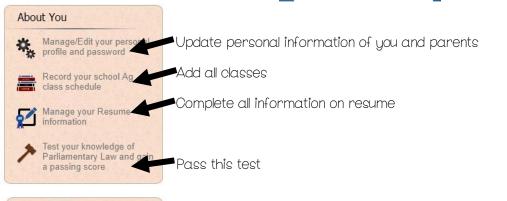

Name:

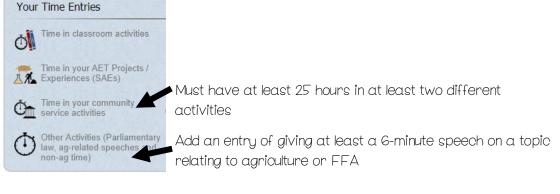












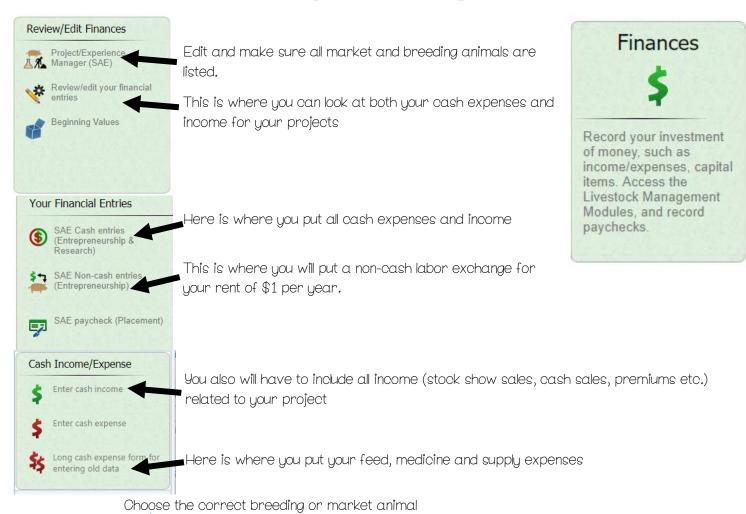




Add any LDEs, CDEs or Speaking Events you did here

Add stockshows, District, Area or State Conventions, Leadership workshops Such as Elite Conference or Greenhand Camp, Fall District Meeting Must have 10 activities in three categories between these two entries

Finances



New Income/Expense Transaction Total Exper ce: This is the name of the feed store Amount: \$0.00 (Choose Experience) Total amount or place you bought item Choose the correct type of expense, feed, med, etc. of expense Choose an (Quantity / Junit) approximate Vendor Type: Amount: This is the (Chose Type) 2/1 2019 • 0.00 amount 2/1/2019 0.00 (Choose Type) • purchased, 1 2/1/2019 0.00 bag or 50b., • (Choose Type) 1 head for #5 2/1/2019 (Choose Type) 0.00 purchase of 2/1/2019 0.00 (Choose Type) • animal (Choose Type) • 0.00 2/1/2019 2/1/2019 (Choose Type) • 0.00 ## 0.00 (Choose Type) • 2/1/2019 100 (Choose Type) 0.00 2/1/2019 2/1/2019 0.00 (Choose Type)

Save and Return

Cancel

Project/Experience Manager (SAE)

	Print All SAE Agreements					Add New	Return to A	Return to AET 0			SAE Asses ad Assess	sments ments					
	Settings / Planning (#1)						Re	Records (#2)			Reflection (#3)						
		ettir Setup	ngs , Location	Start Yr - Nai	ne / Type	Planning SAE Plan, Budg		Journal Entries	Files / Photos	Current Value			Tools ?? ding Inv., Usage, port)				
	0	•	1	Acuna EN - Beef		\$	<u> </u>	<u>0</u>	<u>0</u>	\$0.00		<u>≁</u> ₩	s = 				
				G	RAND TOTAL		0	0	0	¢ C irs			7				
	Thic	·io	who	no vou ao ta			Lhic	is whe	ere un								
				re you go to	■				0			Т	his is wh	here you comple	ete		
	complete your SAE Plan complete your SAE Scope										the planned activities and						
							ОСОР	C					•	tivities for your			
Description	\ T	ime In	vestment	: Financial Invest	ment Learnir	ng Objectives (Skills)							outcomes			
Description and	Ovorvi	ow c	of Vou	r CAE _ This is a s	immany of you	r CAE to be	alp quickly sh	are impe	rtant acno	acts of your			J				
planned project. A					ummary or you	I SAE LO IIE	ap quickly Sil	are impor	tant aspe	ects or your							
An outline of my p	roject is																
My project will star	rt	and	end on								You must complete this						
My project goals a	My project goals are (1), (2) and (3)													section. Copy the section at the top and fill in the			
is assisting	is assisting me with my project and helping me through activities.																
In terms of project	t safety,	imp	ortant a	areas of safety incl	ude,	, and _						blanks with information					
SAY-assessment form	SAY-assessment form link. More safety resources are listed here.													that applies to your			
											_	þ	roject.				
Description	Tir	ne Inve	estment	Financial Investme	ent Learning (Objectives (Skill	5)					Uc	au muct	complete this			
Estimated Investment of Time – This is a plan for the time you are likely to invest in your project. Choose the best sentence(s) below to start your plan.											section. Copy the section						
I will spend ho	ours per	wee	k in	_ activities.						4			•	and fill in the			
My project time varies from month to month, but common activities are, and												blanks with information					
Key dates or events	in my p	oroje	ct may	include, a	nd									es to your			
My project time rela	ates to n	ny ca	reer pla	an, which is to								þi	roject.				
				lle.													
Description	Tir	me Inv	estment	Financial Investme	ent Learning C	Objectives (Skill:	i) \										
Estimated Finance					& non-curre	nt) – Three	main catego	ries may (exist, <u>so c</u>	<u>choose</u>							
(1) Planned proje	ect exp	ense	<u>es:</u>									ı	Journal	t complete this			
The funds I need to	o invest	in m	y projed	ct are from	·									•	n at		
Main cash expense	categor	ies a	re	,, a	nd							section. Copy the section at					
Potentially several	Potentially several non-cash descriptions or remove if does not apply:													the top and fill in the blanks			
Non-cash expenses are from trading my labor to obtain, and expense items instead of having to directly pay with my cash.													with information that applie to your project. Make sure note that you use school				
Non-cash expenses are transfers from my other SAE projects, such as and, which helps me in managing this current SAE project.																	
	Non-cash expenses are support from gifts such as and items to support my SAE.													provided trailer, barn and			
In terms of total cost, my project will annually require \$ per year to operate.													other items necessary for				
(2) Planned proje	ect inco	ome:										ĺ	your pro	oject.			
Planned income for	my pro	ject i	includes	s \$ annual inc	ome.												
(3) Planned use of				•													
I plan to use assets	s I own	or pla	an to pu	urchase, which inclu	de, _		and	iten	ıs.								
I plan to use assets and iter long-term and expe	ms. In o	rder	to use t	owns, but allows m these items, my arr	e to use them i angement is tha	n my projed at I	ct, which inclu	ide in order t	to use the	ese							

